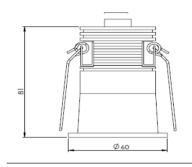
TENUS 60 ROUND FIX

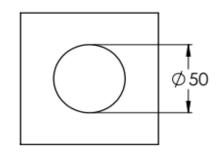
ARTECH LIGHTING

Part Code: TRF 04 30 38 CL 60 ST W



Artech Tenus recessed architectural fixed LED downlight with ingress protection IP20. Total luminous flux up to 560 lm with overall luminaire efficacy of 87 lm/W. Supplied with fixed output, DALI digital or phase-cut dimmable driver, due to dimensions of the Tenus Mini Range remote access driver required. optional 3 -hour Basic or EMPRO emergency kit. Forged aluminium heat sink with die-cast white or black bezel.





Production Information

Physical

Mounting Type – Recessed (With Trim) Height – 81mm

Diameter – 60mm

Cutout – 50mm

Finish – White

IP Rating – IP20

Electrical

Lamp Type – LED

Wattage - 4.8W

Efficacy - 87 lm/W

Driver - Tridonic/Osram

Control - Fixed Output - Remote Access

Required

LED

Manufacturer - CREE

LED Type - CXB1304

Delivered lumen output - 420lm

CCT - 3000K

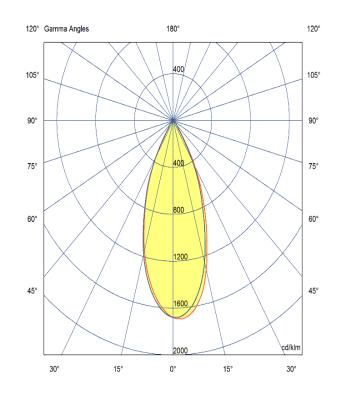
CRI - 80+

MacAdam - < 3

Service Lifetime - L80/B10 55,000hrs

Optic

38° Beam Angle/ Clear Optic



Artech lighting strives to ensure all solutions are supplied with the latest technology, we therefore reserve the right to make technical and design changes without prior notice. Electrical connected load and luminous flux are subject to initial tolerance of up +/- 10%. Colour Temperature is subject to a tolerance of +/-150 Kelvin.

